

WHO Library Cataloguing-in-Publication Data

Scoping Study: Are data available to monitor the SDGs for WASH in schools and health care facilities in the Latin America and Caribbean region?

© UNICEF and World Health Organization 2017

All rights reserved. Publications of the World Health Organization can be obtained from WHO Press, World Health Organization, 20 Avenue Appia, 1211 Geneva 27, Switzerland (tel: +41 22 791 3264; fax: +41 22 791 4857; email: bookorders@who.int).

The World Health Organization and UNICEF welcome requests for permission to reproduce or translate their publications - whether for sale or for noncommercial distribution. Applications and enquiries should be addressed to WHO, Office of Publications, through the WHO web site (http://www.who.int/about/licensing/copyright_form/en/index.html) or to UNICEF, Division of Communication, 3 United Nations Plaza, New York 10017, USA (fax: +1 212 3037985; email: nyhqdoc.permit@unicef.org).

The designations employed and the presentation of the material in this publication do not imply the expression of any opinion whatsoever on the part of the World Health Organization or UNICEF concerning the legal status of any country, territory, city or area or of its authorities, or concerning the delimitation of its frontiers or boundaries. Dotted lines on maps represent approximate border lines for which there may not yet be full agreement.

The mention of specific companies or of certain manufacturers' products does not imply that they are endorsed or recommended by the World Health Organization or UNICEF in preference to others of a similar nature that are not mentioned. Errors and omissions excepted, the names of proprietary products are distinguished by initial capital letters.

The World Health Organization and UNICEF do not warrant that the information contained in this publication is complete and correct and shall not be liable for any damages incurred as a result of its use.

Photo credits: Bolivia, © UNICEF/UNI189335/Gilbertson VII Photo

Design and Layout: Nona Reuter

Scoping Study

Are data available to monitor the SDGs for WASH in schools and health care facilities in the Latin America and Caribbean region?





Acknowledgements

The WHO/UNICEF Joint Monitoring Programme (JMP) would like to acknowledge the valuable contributions made by the following people who provided data and information throughout this scoping study: Luisa Brumana, Ruth Custode, Diego Fernando Lopez, Xiomara Torres, Herman Torres, Luz Angela Melo, Alejandro Lujan, Teresa Calderon, Irma Peredo, Carlos Rojas, and Ian David Jones.

Special thanks to Alban Nouvellon of the UNICEF Latin America and the Caribbean Regional Office (LACRO) for leading these efforts.

In addition, thanks are extended to the writers and reviewers: Christie Chatterley, Alban Nouvellon, Ruth Custode, Luisa Brumana, Rob Bain, Tom Slaymaker, Arabella Hayter, and Rick Johnston.

Contents

| Introduction | 1 |
|------------------------------------------------------------------|----|
| Background | 1 |
| Why WASH in institutions? | 1 |
| WASH in institutions in the SDGs | 1 |
| WASH in Schools | 4 |
| National coverage data in the region | 4 |
| Data availability for SDG monitoring | 5 |
| Utilizing and strengthening existing national monitoring systems | 7 |
| National capacities and interest to align with SDG criteria | 8 |
| Equity dimensions | 9 |
| WASH in early childhood development centers | 10 |
| WASH in Health Care Facilities | 12 |
| National coverage data in the region | 12 |
| Data availability for SDG monitoring | 12 |
| Equity dimensions | 14 |
| Moving Forward | 15 |
| Recommendations | 15 |
| Notes and Citations | 17 |
| Annex A: Snapshot of WASH in schools in Colombia | 18 |

Introduction

With the inclusion of water, sanitation and hygiene (WASH) in non-household settings in the Sustainable Development Goals (SDGs), data will be needed to track progress of national coverage over time. This regional review investigates potential data sources for Latin American and Caribbean countries to report on the SDGs for WASH in institutions, specifically schools and health care facilities. Preliminary coverage estimates of WASH in schools and health care facilities are also provided for seven countries (Bolivia, Colombia, Guatemala, Guyana, Haiti, Honduras, and Peru).

Background

Why WASH in institutions?

Access to WASH beyond the household, particularly in schools and health care facilities, is crucial for maintaining the health and education of children, vulnerable populations, and communities. Children spend a significant portion of their day at school where WASH services can improve educational opportunities and decrease the potential for disease transmission between students¹, in addition to addressing issues around inclusion, accessibility, and dignity, particularly for girls². Achieving and maintaining WASH services in health care facilities is a critical element for a number of health objectives including those linked to quality universal health coverage (UHC), infection prevention and control (IPC), patient safety, and child and maternal health, in particular the time around child delivery. WASH, however, extends beyond infections averted to issues of patient dignity and respect, staff morale, performance and safety, and climate change resilience.

WASH in institutions in the SDGs

WASH in institutions is captured in the SDG framework within three targets: two under Goal 6 and one under Goal 4 (Table 1). The terms "universal" and "for all" in Targets 6.1 and 6.2 highlight the need for expanding WASH monitoring from the household to non-household settings, such as schools and health care facilities (HCFs). Target 4.a includes WASH in the school-setting, specifically, where a "safe, non-violent, inclusive and effective" learning environment is not possible without access to basic WASH. Definitions of the related indicators have been agreed upon by global task teams of WASH professionals from various organizations and regions. They are based on globally recommended norms³, existing questions from national questionnaires and international surveys, 4.5 and normative human rights criteria⁶.

Table 1. WASH in institutions in SDG targets and indicators with associated definitions

| т . | 1 12 4 | D C ::: |
|-----------------------------------------------------------------------------------------------------------------------------------------------------------------------------------------------------------|---------------------------------------------------------------------------------------------------------------------------------------------------------------------------------------------------------------------------------------------------|-------------------------------------------------------------------------------------------------------------------------------------------------------------------------------------------------------------------------------------------------------------------------------------------------------------------------------------------------------------------------------------------------------------------------------------------------------------------------------------------------------------------------------------------------------------------------------------------------------------------------------|
| Targets | Indicators | Definitions |
| 4.a: Build and upgrade education facilities that are child, disability and gender sensitive and provide safe, non-violent, inclusive and effective learning environments for all | Proportion of schools with access to:(e) basic drinking water; (f) single- sex basic sanitation facilities; and (g) basic handwashing facilities | Schools with water from an improved⁷ drinking water source available at school the day of the survey Schools with improved⁷ sanitation facilities, which are single-sex and usable (accessible, functional, private) Schools with handwashing facilities which have soap and water available the day of the survey |
| 6.1: By 2030, achieve <u>universal</u> and equitable access to safe and affordable drinking water <u>for all</u> | Additional indicator: proportion of health care facilities with "basic" water supply | For health care facilities: Facilities where the main water source is improved⁷, located on premises, with water available at the time of the survey |
| 6.2: By 2030 achieve access to adequate and equitable sanitation and hygiene for all and end open defecation, paying special attention to the needs of women and girls and those in vulnerable situations | Additional indicator: proportion of health care facilities with "basic" sanitation Additional indicator: proportion of health care facilities with "basic" hand hygiene Additional indicator: proportion of health care facilities with "basic" | Facilities with improved⁷ toilets or latrines that are usable at the time of the survey, with at least one designated for women/girls with facilities to manage menstrual hygiene needs, at least one separated for staff, and at least one meeting the needs of people with limited mobility Facilities with hand hygiene stations including a basin with water and soap, or alcohol-based hand rub, present at critical points of care and within 5m of toilets Facilities where waste is safely segregated in the consultation area, and infectious and sharps wastes are |
| | | , , , |

To allow for progressive realization of the SDG criteria, the core Joint Monitoring Programme (JMP) service ladders comprise three levels: Basic Service, Limited Service, and No Service (Figures 1 and 2).8 The multi-level ladders enable countries at different stages of development to track and compare progress in reducing inequalities. National data will therefore not only need to include the SDG criteria but be able to be categorized into one of the three ladder rungs for drinking water, sanitation and hygiene (and health care waste management for HCFs). To support data collection, core questions are recommended that link to the proposed core ladders.9 For countries where the "basic" service level is not aspirational, a fourth "advanced" service level can be defined at national level based on the globally recommended expanded question set and national priorities.10 This may be the case for a number of countries in the Latin America and Caribbean region where it may be appropriate to track additional indicators such as facilities for menstrual hygiene management in schools or quantities of water in health care facilities.

Figure 1. Emerging JMP service ladders for global monitoring of WASH in schools

Drinking water Sanitation Hygiene Advanced service Advanced service Advanced service May include: water is available May include: facilities are May include: handwashing when needed, accessible to all, accessible to all, of sufficient facilities available at critical and free from faecal and priority quantity, inspected for times and accessible to all; cleanliness & appropriate menstrual hygiene education chemical contamination based on water quality testing facilities for menstrual hygiene and products provided management are provided (to be defined at national level) (to be defined at national level) (to be defined at national level) Basic service **Basic service** Basic service Drinking water from an Improved facilities, which are Handwashing facilities, which improved source is available at single-sex and usable at the have water and soap available the school school Limited service Limited service Limited service There are improved facilities Handwashing facilities with There is an improved source (piped water, protected (flush/pour flush, pit latrine with water, but no soap well/spring, rainwater, bottled slab, composting toilet), but not water), but water not available sex-separated or not usable at time of survey No service No service No service No water source or unimproved No toilets or latrines, or No handwashing facilities at the source (unprotected well/spring, unimproved facilities (pit school or handwashing facilities tanker-truck surface water latrines without a slab or with no water source) platform, hanging latrines, bucket latrines)

Figure 2. Emerging JMP service ladders for global monitoring of WASH in health care facilities

| Drinking water | Sanitation | Sanitation Hygiene | | | |
|-------------------------------------------------------------------------------------------------------------------------------------------|---------------------------------------------------------------------------------------------------------------------------------------------------------------------------------|--------------------------------------------------------------------------------------------------------------------------------------|-------------------------------------------------------------------------------------------------------------------------------------------------|--|--|
| Advanced service (to be defined at national level) | Advanced service (to be defined at national level) | Advanced service (to be defined at national level) | Advanced service (to be defined at national level) | | |
| Basic service | Basic service | Basic service | Basic service | | |
| Water from an improved source is available on-premises | Improved facilities are usable, separated for patients and staff, separated for women, provide menstrual hygiene facilities, and meet the needs of people with limited mobility | Hand hygiene materials, either a basin with water and soap or alcohol hand rub, are available at points of care and toilets | Waste is safely segregated into at least three bins in the consultation area and sharps and infectious waste are treated and disposed of safely | | |
| Limited service Water from an improved source is available off-premises or an improved water source is on site but water is not available | Limited service Improved sanitation facilities are present but are not usable, or do not meet the needs of specific groups (staff, women, people with limited mobility) | Limited service Hand hygiene station at either point of care or toilet, but not both | Limited service Waste is segregated but not disposed of safely, or bins are in place but not used effectively | | |
| No service Unprotected dug well or spring, surface water source; or there is no water source | No service Pit latrines without a slab or platform, hanging latrines, or there are no toilets or latrines at the facility | No service Hand hygiene stations are absent or they are present but without soap or water | No service Waste is not segregated or safely treated and disposed | | |

WASH in Schools

National coverage data in the region

In the 2015 UNICEF publication *Advancing WASH in Schools Monitoring*,¹¹ national coverage for water and sanitation in schools were reported for all 36 countries in the Latin America and Caribbean region¹² (Table 2). Data on handwashing facilities were only available for Costa Rica, where it is estimated that 61% of schools had handwashing facilities in 2013. The reported coverage estimates were based on linear regression of available data from multiple sources. Most of the data were estimates provided by UNICEF Country Office Annual Reports (sometimes referring to data from the national Education Management Information System (EMIS)) or data collected by UNESCO/LLECE and reported in the 2008 SERCE report¹³. Indicator definitions were either unknown or varied

Table 2. National coverage estimates for water and sanitation in schools with associated indicators

| Country | 2013 Water | Indicator | 2013 Sanitation | Indicator |
|--------------------------|------------|-----------------------|-----------------|--------------------------------------------|
| Anguilla | 100 | unknown | 100 | unknown |
| Antigua & Barbuda | 100 | unknown | 100 | unknown |
| Argentina | 70 | unknown | 68 | unknown |
| Barbados | 100 | unknown | 100 | unknown |
| Belize | 64 | improved & functional | 21 | improved, single-sex & sufficient quantity |
| Bolivia | 87 | existence | 74 | existence |
| Brazil | 93 | improved | 98 | unknown |
| British Virgin Islands | 100 | unknown | 100 | unknown |
| Chile | 90 | unknown | 90 | unknown |
| Colombia | 73 | improved | 100 | unknown |
| Costa Rica | 75 | improved | 53 | functional |
| Cuba | 100 | improved | 100 | existence |
| Dominica | 100 | unknown | 100 | unknown |
| Dominican Republic | 47 | unknown | 60 | unknown |
| Ecuador | 58 | improved | 54 | unknown |
| El Salvador | 100 | improved | 67 | unknown |
| Grenada | 100 | unknown | 100 | unknown |
| Guatemala | 70 | unknown | 49 | unknown |
| Guyana | 68 | unknown | 68 | unknown |
| Haiti | 60 | unknown (estimate) | 60 | unknown (estimate) |
| Honduras | 66 | functional | 46 | functional & single-sex |
| Jamaica | 88 | existence | 80 | unknown |
| Mexico | 95 | unknown | 68 | unknown |
| Montserrat | 100 | unknown | 100 | unknown |
| Nicaragua | 50 | unknown | 26 | unknown |
| Panama | 90 | unknown | 84 | unknown |
| Paraguay | 64 | improved | 70 | unknown |
| Peru | 60 | unknown | 51 | unknown |
| St. Kitts & Nevis | 100 | unknown | 100 | unknown |
| St. Lucia | 100 | unknown | 100 | unknown |
| St. Vincent & Grenadines | 100 | unknown | 100 | unknown |
| Suriname | 80 | unknown | 65 | unknown |
| Trinidad & Tobago | 100 | unknown | 100 | unknown |
| Turks and Caicos | 100 | unknown | 100 | unknown |
| Uruguay | 100 | unknown | 100 | unknown |
| Venezuela | 96 | unknown | 93 | unknown |
| Weighted Average | 85 | | 81 | |

between data sources, limiting the potential for cross-country comparison and accurate regional aggregation, which will be critical for SDG monitoring (Table 2). For example, coverage estimates for water in schools in Belize (64 per cent) are based on schools with an improved functional source, while in Bolivia, coverage (87 per cent) includes

schools where any water source exists, regardless of type or functionality. Where the indicator definition was not given, coverage estimates have limited meaning, such as in Colombia, where 100 per cent of schools were reported to have adequate sanitation, but the definition of adequate was unknown and likely below a basic standard given the unexpectedly high coverage. Clear definitions and greater harmonization between data sources is needed for SDG reporting.

Data availability for SDG monitoring

Based on the SDG criteria for "basic" WASH in schools (Table 1, Figure 1), additional analysis of data from seven countries provides preliminary comparable national estimates for SDG monitoring of WASH in schools (Figures 3-5). These data are from Ministry of Education reports or databases (e.g. EMIS) and/or the LLECE regional SERCE and TERCE studies.14,15

While most countries can provide data on "improved" water and sanitation, very few can provide information on the criteria for "basic" service or for handwashing facilities. For most countries, these estimates are based on public schools only, though in some cases it is unclear if private schools are also included.

In the charts below, improved facilities with insufficient information to assess the criteria for "basic" service have been treated as "limited service". This means that a proportion of the schools with "limited service" may meet the criteria for "basic", but there is insufficient information available to determine the service level beyond the presence of improved facilities. Data on the criteria for "basic" sanitation are particularly scarce, and Peru was the only country that reported data on sex-separated toilets (Figure 4).

Where possible, data refer to the year 2015 based on linear regression of available data using the JMP method. Coverage estimates for Guyana, where only one dataset was available, are from 2010, and the estimates for "basic" coverage for Colombia and Honduras are from 2012 since only one data point was available in each country. Hence, there were insufficient data to produce coverage trends for "basic" service over time, as only one data point was available in most cases.

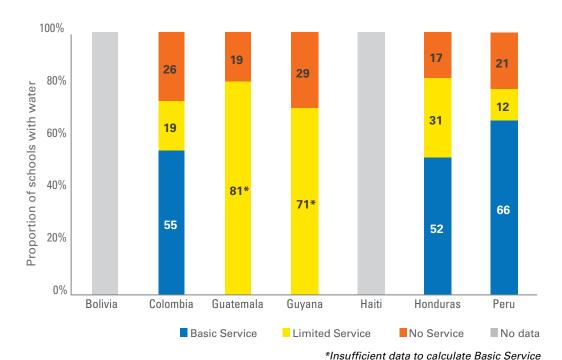
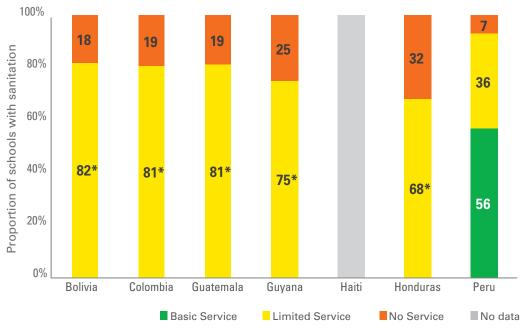


Figure 3. Preliminary estimates for coverage of "basic" water in schools



*Insufficient data to calculate Basic Service

Figure 4. Preliminary estimates for coverage of "basic" sanitation in schools

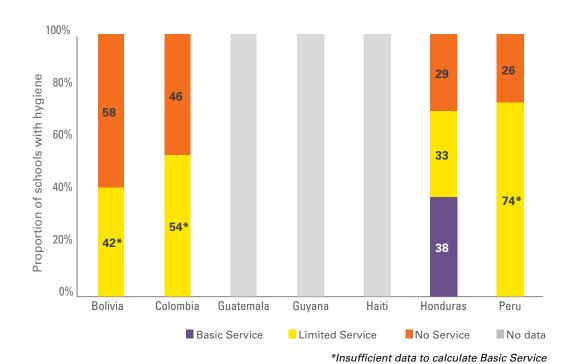


Figure 5. Preliminary estimates for coverage of "basic" hygiene in schools

Utilizing and strengthening existing national monitoring systems

A comparison of reported data versus questions asked in national EMIS questionnaires in the region reveals that not all the WASH data collected are analyzed and reported. Some countries may collect more detailed data, including information on the SDG criteria (Box 1). This is a promising sign of the potential for national systems to report on the SDGs for WASH in schools (WinS). It is likely that many data related to the SDG criteria for "basic" WASH services in schools are collected in national guestionnaires, but are not reported in national documents. The challenge may lie in accessing unreported data.

Box 1. Reported versus collected data in Honduras

In Honduras, school WASH data reported in Ministry of Education Strategic Plans and the government website, allow for reporting of SDG criteria for "basic" water and hygiene in schools, but not sanitation. Data on toilet functionality are available, but not for sex-separated toilets. However, the questionnaire associated with the national database does include information on toilets separated for boys, girls and common use, which would enable calculation of the SDG indicator for "basic" sanitation, if these data were reported.

A review of available EMIS questionnaires from the region in light of the SDG criteria suggests that a small fraction of the countries in the region (two of 14) have comprehensive data in their national database. Half of the reviewed EMIS questionnaires capture data on water availability and usable toilets (Table 3). For many countries, only minor adjustments to the EMIS questionnaire would enable SDG reporting in the future through the existing national system (Box 2). For example, a number of EMIS questionnaires ask about the water source type, but only have one category for wells, which limits the ability to identify schools with an improved water source, since protected covered wells (considered improved) and unprotected wells, such as open dug wells (considered unimproved) are grouped together. Alignment with the SDG criteria would not only support SDG reporting and regional cross-country comparison, but also contribute to strengthening existing national monitoring systems by clarifying information and capturing service quality to support national policy and decision-making.

Table 3. The inclusion of SDG criteria in national EMIS questionnaires by country (X = included)

| | DRINKIN | G WATER | | SANITATION | | HYG | Total | |
|-------------------|----------|-----------|----------|---------------|--------|---------------|-------|---|
| Country | Improved | Available | Improved | Sex-separated | Usable | HW facilities | Soap | |
| Bahamas | | | | | | | | 0 |
| Barbados | | | | | | | | 0 |
| Belize | X | X | Х | X | Χ | X | Χ | 7 |
| Bolivia | Х | Х | Х | | | | | 3 |
| Colombia | X | Х | Х | | Χ | X | | 5 |
| Grenada | | | | | Х | X | | 2 |
| Guyana | | X | | | X | | | 2 |
| Haiti | | | | | | | | 0 |
| Honduras | Х | Х | Х | X | Х | X | X | 7 |
| Jamaica | | X | Х | | | | | 2 |
| Peru | Х | Х | Х | X | Х | X | | 6 |
| St. Kitts & Nevis | | | | | | | | 0 |
| St. Lucia | | | | | Χ | | | 1 |
| St. Vincent & the | | | | | | | | 0 |
| Grenadines | | | | | | | | |
| Total | 5 | 7 | 6 | 3 | 7 | 5 | 2 | |
| Percentage | 36% | 50% | 43% | 21% | 50% | 36% | 14% | |

National capacities and interest to align with SDG criteria

There are seven core monitoring questions recommended to enable national reporting on the SDGs for WinS.9 Of the 14 EMIS questionnaires reviewed, an average of 5 WASH-related questions are included, ranging from zero to 12, suggesting that the number of questions needed to capture SDG criteria are within existing system capacities for many countries. For many countries, only minor changes would be needed, as shown in the example in Box 2.

| Box 2. Minor change The following example The proposed question determine relevance in questions, as applicabl The existing WASH qu | demonst as are for the Hond e. | rates how i illustration luran conte | minor ch purpose xt, local | nanges es only ize qu | s could align / and would estions and | existing E need to be terminolog | MIS quest reviewed gy, and co | ionnaires witl by national g nsider additio | n the SDGs. overnment to nal expanded |
|-----------------------------------------------------------------------------------------------------------------------------------------------------------------------------------------------------------------------------------------------------------------------------------------------------------------|--------------------------------------------------------------------------------------------------------------------------------------------------------------------------------------------------------------------------------------------------------------------------------------------------------------------------------------------------------------------------------------------------------------------------------------------------------------------------------------------------------------------------------------------------------------------------------------------------------------------------------------------------------------------------------------------------------------------------------------------------------------------------------------------------------------------------------------------------------------------------------------------------------------------------------------------------------------------------------------------------------------------------------------------------------------------------------------------------------------------------------------------------------------------------------------------------------------------------------------------------------------------------------------------------------------------------------------------------------------------------------------------------------------------------------------------------------------------------------------------------------------------------------------------------------------------------------------------------------------------------------------------------------------------------------------------------------------------------------------------------------------------------------------------------------------------------------------------------------------------------------------------------------------------------------------------------------------------------------------------------------------------------------------------------------------------------------------------------------------------------------|--------------------------------------------------------------------------------------------------------------------------------------------------------------------------------------------------------------------------------------------------------------------------------------------------------------------------------------------------------------------------------------------------------------------------------------------------------------------------------------------------------------------------------------------------------------------------------------------------------------------------------------------------------------------------------------------------------------------------------------------------------------------------------------------------------------------------------------------------------------------------------------------------------------------------------------------------------------------------------------------------------------------------------------------------------------------------------------------------------------------------------------------------------------------------------------------------------------------------------------------------------------------------------------------------------------------------------------------------------------------------------------------------------------------------------------------------------------------------------------------------------------------------------------------------------------------------------------------------------------------------------------------------------------------------------------------------------------------------------------------------------------------------------------------------------------------------------------------------------------------------------------------------------------------------------------------------------------------------------------------------------------------------------------------------------------------------------------------------------------------------------|------------------------------------------------------------------------------------|-----------------------------------------------------|---------------------------------------------------------------------------------------|--------------------------------------------|-------------------------------------|---------------------------------------------------|---------------------------------------------|
| Wastewater system Type of water suppl Water supply (insert | y: 🗆 Pub | lic service | | | | | er | | |
| G | iood | Needs Re | oair | Bac | i ' | Total | | | |
| Basin ("Pila") | | | | | | | | | |
| Tank Cistern | | | | | | | | | |
| | | | | | | | | | |
| Is water storage nee Sanitation infrastructure | | | | | | | | | |
| | | | Good | | | | | Bad | |
| | Girls | Boys | Tead | chers | General | Girls | Boys | Teachers | General |
| Toilets | | | | | | | | | |
| Simple pit latrines Washable latrines | | | | | | | | | |
| Handwashing facilities | | | | | | | | | |
| Pre-school toilets | | | | | | | | | |
| Urinals | | | | | | | | | |
| 7. Number of hours pe 8. The water and sanit ☐ Yes ☐ No 9. Are there functional 10.Is there stored wate 11.Is there soap or evid Minor changes, based 1. Drinking water supp ☐ River ☐ None 2. Is water from the ma 3. Sanitation infrastruct | handwas r for hand lence of s on global bly: Othe ain source | ities are ac ching facilit lwashing? cap near th recommer ced □ Cov r c currently | ies with Yes e handv dations vered W | water \(\sum \text{No} \) vashin s, wou ell/Spi | ? □ Yes □ ng facilities? Id allow Hor ring □ Ope | □ No □ Yes nduras to r | □ No eport on a | II seven SDG | criteria: |
| | | | Jsable | | | | | ot usable | |
| | | cessible, F | | | | | | Functional 8 | - |
| Flush / Pour-flush toilets | diris billy | טטעט טוווע | אווט | DUYS | Teachers only | Girls only | אוווט פעטט | Girls & Boys | reacher's unity |
| Pit latrines with slab | | | | | | | | | |
| Pit latrines without slab | | | | | | | | | |
| Composting toilets | | | | | | | | | |
| Pre-school toilets Urinals | | | | | | | | | |
| UTITIAIS | | | | | | | | | |
| 4. In the previous week 5. On average, in the p 6. Are there handwash 7. If yes, are both soap ☐ Soap only ☐ No. 9. The water and sanit. ☐ Yes ☐ No.; and *Italicized questions are questionnaire and till | irevious waing facility and water wa | reek, how nies at the ser currently posal of moities are according to the condition of the | nany hoo chool? available enstrual cessible \(\sum Yes G monite | urs pe | r day was was was long. □ No ne handwash ne materials ose with specific of "basic" se | ning faciliti in the girl cial needs | ies? □ Ye | □ Yes □ No | 0 |

Equity dimensions

With the increased focus on equity in the post-2015 agenda, WinS access needs to be "inclusive" and "for all," as specified in the associated SDG targets (6.1, 6.2, 4.a). The SDG criteria of single-sex toilets as part of the "basic" service level for sanitation aims to support the privacy needs of women and girls. Beyond specific criteria, data disaggregation can support monitoring of equitable services.

In the absence of disaggregated data on basic service for most countries, coverage of improved facilities are presented in the rural and urban estimates provided in Figures 6 and 7. Of the data sources identified in this study, disaggregated coverage data by school level (pre-primary, primary and secondary) were only available in Peru where secondary schools tend to have higher coverage than pre-primary and primary schools. Coverage by sub-national region is often provided in national reports, and the gap between the region (e.g. department, province) with the highest and lowest coverage could be tracked to understand sub-national disparities (see example from Colombia in Figure 8 and Annex A). Tracking these gaps over time can help in understanding how well sub-national disparities are being addressed so that the goal of WinS "for all" can be met (see example from Bolivia in Figure 9).

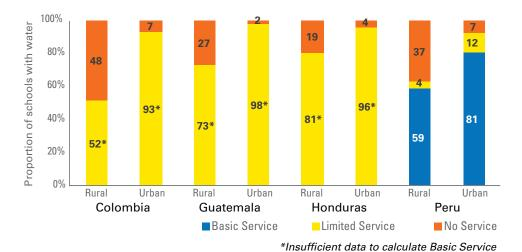


Figure 6. Preliminary coverage estimates for water in rural schools versus urban schools

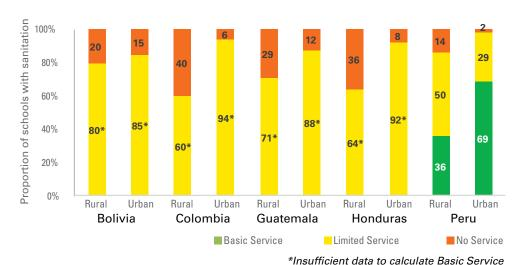


Figure 7. Preliminary estimates for sanitation in rural schools versus urban schools

National averages mask regional disparities, which increase as service level is considered

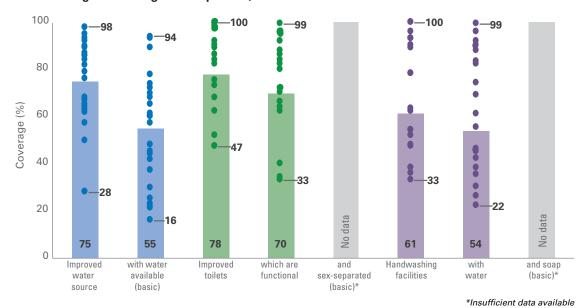


Figure 8. National and regional estimates for WASH in Colombian schools (2012), where the bars represent national coverage and each dot represents coverage in a region (department) within the country.

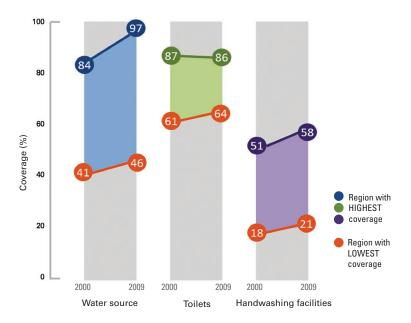
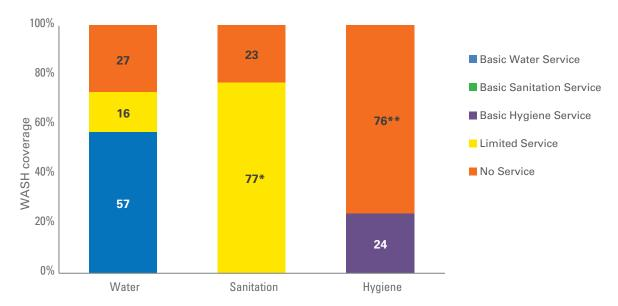


Figure 9. Tracking sub-national disparities in coverage of WASH in Bolivian schools over time (Note: these estimates do not reflect the SDG indicators for "basic" service due to insufficient data. They refer to presence of infrastructure regardless of facility type or functionality).

WASH in early childhood development centers

Beyond pre-primary, primary and secondary schools, WASH in Early Childhood Development (ECD) centers is a cross-cutting issue, with relevance to SDG targets 3.2, 4.2, 4.a, 6.1 and 6.2. While pre-primary schools typically focus on the year prior to primary school (e.g. kindergarten), serving children age five, ECD centers tend to focus on even younger children, typically aged 3-5 or younger, which are critical ages for disease vulnerability and building life-long habits. While an important setting for ensuring adequate WASH services are provided, ECD centers are not always registered with the Ministry of Education and therefore not included in regular national monitoring (e.g.

EMIS). Only one nationally-representative study of WASH in ECD centers was identified from the seven countries included in this review. A 2012 national assessment of WASH in 3,664 ECD centers ("primera infancia") from 446 municipalities in Colombia provides an example of monitoring WASH in this setting (Figure 10). Inclusion of ECD centers in national monitoring through the EMIS could support future global monitoring of WASH in these highly influential settings.



^{*}Insufficient data to calculate Basic Service; the Limited Service category may include those with basic service

Figure 10. WASH coverage in Early Childhood Development Centers ("primera infancia") in Colombia (2012)

Key messages

- 1. Preparing for SDG monitoring can strengthen existing national monitoring mechanisms, including data collection, validation, and reporting.
- 2. The Ministry of Education monitoring system (e.g. EMIS) is a good entry point for SDG monitoring of WinS in many countries (note: for monitoring of WASH in ECD centers, the Ministry of Social Affairs, Health, or other ministry may provide a more appropriate entry point, depending on the country).
- 3. Three of the seven countries already report on the criteria for "basic" water, while only one reports on the criteria for "basic" sanitation and hygiene in schools;
- 4. Many countries collect more information than they report, and more countries may be able to report on the SDG criteria with additional analysis of existing national data. Data are often not easily accessible and advocacy may be needed to encourage additional analysis or data sharing.
- 5. Capturing equity dimensions, such as sub-national coverage and disparities between pre-primary, primary and secondary schools, is feasible and crucial to SDG monitoring.
- 6. The inclusion of ECD centers in national monitoring of WASH in schools would support cross-cutting monitoring with relevance in multiple SDG targets.

^{**}Insufficient data to calculate Limited Service; No Service category may include those with limited service

WASH in Health Care Facilities

National coverage data in the region

A 2015 global study of WASH in health care facilities¹⁶ provides estimates for 16 countries in the Latin America and Caribbean region (Table 4). However, estimates from only three of these are nationally-representative: Guyana and Haiti each conducted a Service Provision Assessment (SPA)¹⁷ survey with USAID support in 2004 and 2014, respectively, and Nicaragua conducted a national survey with MEASURE¹⁸ in 2001. Additionally, indicators are often unclear or vary between sources. More data and harmonized indicators, based on the SDG criteria, are needed. Utilizing harmonized indicators may result in lower coverage estimates in some cases. For example, analysis of the SPA data from Haiti in the WHO/UNICEF 2015 report (Table 4), shows higher coverage values than the result of analyzing the same dataset based on globally harmonized indicators, as presented further in this document.

Table 4. Existing data on coverage of WASH in health care facilities (data source: WHO/UNICEF 2015¹⁶)

| | Water | Sanitation | Hygiene | Year | Source |
|--------------------------|-------|------------|---------|------|-------------------------------|
| Antigua & Barbuda | 100 | 100 | 100 | 2007 | HSPA (sub-national) |
| Barbados | 76 | 33 | 76 | 2007 | HSPA (sub-national) |
| Bolivia | 89 | - | - | 2006 | ACQUIRE/ELMS (sub-national) |
| Dominica | 94 | 38 | 94 | 2007 | HSPA (sub-national) |
| Ecuador | 100 | - | - | 1998 | QIQ (sub-national) |
| Grenada | 100 | 100 | 98 | 2007 | HSPA (sub-national) |
| Guyana | 86 | 75 | 92 | 2004 | SPA (national) |
| Haiti | 65 | 46 | 50 | 2014 | SPA (census) |
| Mexico | 91 | - | - | 2010 | MEASURE survey (sub-national) |
| Nicaragua | 55 | - | - | 2001 | MEASURE survey (national) |
| Paraguay | 65 | - | - | 1999 | QIQ (sub-national) |
| St. Kitts & Nevis | 96 | 100 | 92 | 2006 | HSPA (sub-national) |
| St. Lucia | 92 | 33 | 83 | 2005 | HSPA (sub-national) |
| St. Vincent & Grenadines | 100 | 100 | 100 | 2005 | HSPA (sub-national) |
| Suriname | 80 | 100 | 79 | 2006 | HSPA (sub-national) |
| Trinidad & Tobago | 96 | 100 | 84 | 2006 | HSPA (sub-national) |

Data availability for SDG monitoring

A closer look at the SPA data from Guyana and Haiti, against the SDG criteria for "basic" service, suggests that data are available to compute baseline estimates for "basic" water and health care waste disposal in both countries, for hand hygiene in Haiti, but not for sanitation in either (Table 5, Figure 11). In addition to the SPA surveys, further inquiry in the case study countries, revealed two more data sources: the Ministry of Health in Bolivia conducted a national assessment of WASH in health care facilities in 2013 and Guyana conducted an Assessment of Emergency Obstetric and Newborn Care (EmONC)¹⁹ in 2012 with support from Columbia University (Table 5). The national survey in Bolivia provides data on improved water and sanitation, but not the criteria for "basic" service (Figure 11). Figure 11 does not include the Guyana EmONC data since more SDG criteria are collected by SPA and reported estimates are similar between the two sources. This review did not identify any WASH data reported from routine national surveys, such as government Health Management Information Systems (HMIS) or other regular national monitoring mechanisms.

Table 5. The inclusion of SDG criteria in existing data sources (X = included)

| DG criteria | | | | | uyana A 2004 | Guyana EmONC 2012 | Hai SPA 2 | | Boliv MoH 2 | |
|--------------------------------------|------------------------------|----------------------|---------|---------------------------------------------|-----------------|-------------------------|--------------|--------|----------------|----|
| ater | Improved source | | | | Х | Х | Х | | Х | |
| | Available | | | | Х | Х | Х | | | |
| | On premises | | | | Χ | | Х | | | |
| nitation | Improved | | | | | | Х | | Х | |
| | Useable (available, function | onal, private) | | | Х | Х | Х | | | |
| | Sex-separated | | | | | | | | | |
| | Menstrual Hygiene Facilit | ies | | | | | | | | |
| | Staff/patient separated | | | | | | | | | |
| | Disability accessible | | | | | | | | | |
| ind hygiene | With soap and water (or a | lcohol rub) | | | X | (soap) | Х | | | |
| | At all points of care and to | | | | | | Х | | | |
| aste disposal | Bins for waste separation | | | | Х | Х | Х | | | |
| | Safely disposed sharps an | | | | Χ | | Х | | | |
| 100% 80% 60% 40% 87* | 20 13 | 53 | | Proportion of HCFs with sanitation | 17 % | | 20 | 18 | | |
| 20% 0% Bolivia | Colombia Guatemala Guyana | 25 Haiti Honduras | Peru | 20 | % Bolivia | Colombia Guatema | ala Guyana | Haiti | Honduras | Pe |
| ater | Basic Service Limited S | ervice No Service | No data | Sanit | ation | Basic Service | e Limited S | ervice | No Service | No |
| 100% | | | | 100 | % | | | | | |
| 80% | 44 | 41 | | Proportion of HCFs with safe waste disposal | % | | 25 | | | |
| 60% | - | 16 | | vith safe wa | % | | 40 | 92 | | |
| 80% 60% 40% | | | | n of HCFs w | % | | | | | |
| 20% | 56* | 43 | | Proportio | % | | 35 | | | |
| | | | | | | | | 4 | | |

*Insufficient data to calculate Basic Service

Figure 11. Preliminary estimates of "basic" WASH coverage in health care facilities

Hand Hygiene

Basic Service Limited Service No Service No data

Waste Disposal

Basic Service Limited Service No Service No data

Equity dimensions

As in the school-setting, WASH in health care facilities needs to be "inclusive" and "for all." The SDG criteria of sex-separated toilets, facilities for menstrual hygiene management and toilets that are accessible to those with limited mobility aim to address WASH equity. Data disaggregation can also support monitoring of equitable services, such as disaggregation by urban/rural, facility type, or by regions. Figure 12 provides an example of disaggregation by urban/rural and facility type based on the Haiti SPA data. Results show that coverage of "basic" service is typically lower in rural areas and smaller facilities. These disparities could be tracked over time to assess how well gaps in coverage are addressed.

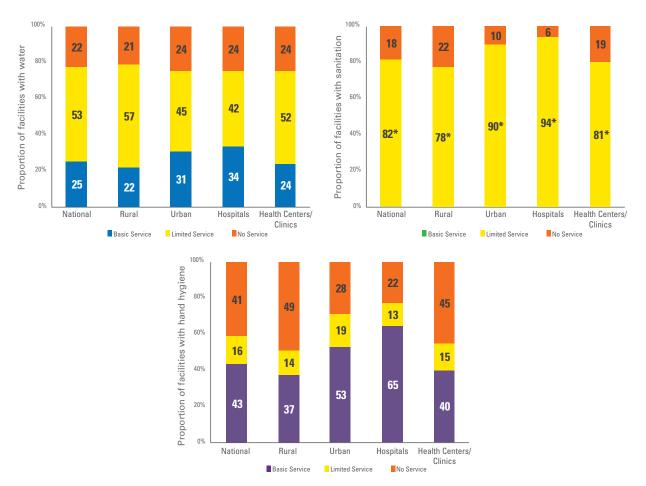


Figure 12. Sub-national disparities in water (top left), sanitation (top right) and hand hygiene (bottom) coverage in Haitian health care facilities (*insufficient data to calculate "basic" service)

Key messages

- 1. The inclusion of WASH in health care facilities in JMP monitoring of SDG targets 6.1 and 6.2 highlights the importance of WASH in this setting.
- 2. Baseline data for WASH in health care facilities are already available for a few countries in Latin America; however, data are scarce and regular national monitoring mechanisms for WASH in health care facilities were not identified in any of the case study countries.
- 3. The Bolivia Ministry of Health national assessment of WASH in health care facilities is a promising indication of national interest and capacities to collect WASH data in health care settings.
- 4. Similar to the school-setting, information on "basic" sanitation in health care facilities is a data gap; none of the case study countries have reported on all the criteria of this indicator.
- 5. Capturing equity dimensions, such as the gap in coverage between urban and rural facilities and different facility types (e.g. hospitals versus health centers/clinics), is crucial to SDG monitoring and reporting disaggregated coverage estimates would support more equitable progress tracking.

Moving Forward

The recent shift in the region from an historical emphasis on the presence of infrastructure to an emphasis on service quality and meeting human rights criteria is in line with the SDG indicators for WASH in schools and health care facilities. Aligning with the SDGs therefore supports national monitoring system strengthening. Most of the seven countries included in this regional review were able to provide coverage data on water and sanitation in schools. However, few had data relating to the criteria for "basic" service as defined in the SDGs, and even fewer had data on WASH in health care facilities. While there is a good foundation for monitoring WASH in institutions in Latin America and the Caribbean, there are small improvements that would support alignment with the global SDG indicators and result in more effective national monitoring.

Existing Ministry of Education monitoring systems (e.g. EMIS) provide a clear entry point for collection of WASH in schools data in many countries. In some countries, national monitoring systems already collect data on a number of the SDG criteria for "basic" WASH in schools. Further, based on a review of 14 EMIS questionnaires from the region, the number and complexity of the globally recommended questions for SDG monitoring are within existing national capacities for most countries; often, only minor changes would be needed. One of the most pressing challenges is reporting and availability of data. More data are collected than reported; additional analysis and dissemination are needed. Preparing for SDG reporting could help to improve these aspects of national systems.

SDG baselines for WASH in health care facilities are available for some of the aspects of the SDG criteria for a few of the case study countries. Data are mainly from SPA surveys and, in the case of Bolivia, from a Ministry of Health assessment. The fact that Bolivia has already conducted a national assessment through their Ministry of Health suggests that national interest and capacities exist to monitor WASH in the health care setting, and other countries may be encouraged to follow Bolivia's example. While no regular national monitoring of WASH in health care facilities was identified in the seven case study countries, there may be opportunities to include WASH in national monitoring systems (e.g. HMIS), where they exist. Further discussion is needed at the national level to identify the most appropriate data source in each country. Collaborating with international agencies to conduct facility surveys, such as the SPA, could support development of national baselines, and integration of WASH into national monitoring would strengthen national systems and provide regular data to support decision-making and action.

Recommendations

WASH in schools

1. Align existing national monitoring systems (e.g. EMIS) with the SDG criteria for WASH in schools, based on global guidance9 and national priorities.

Reporting on the new SDG indicators is a commitment made by all the United Nations Member States that approved the 2030 Agenda in September 2015. Utilizing existing national monitoring systems would enable SDG reporting on WinS with very little additional investment in monitoring. An example is provided in Box 2. Monitoring questions should align with the globally recommended questions9 to support harmonization of data sources and their definitions.

2. Analyze, report and disseminate results from all WASH questions included in the national monitoring questionnaire.

Where data on the SDG criteria for WinS already exist in national databases, this is an opportunity for countries to be able to report baseline coverage for an SDG indicator without additional data collection. The preliminary results presented in this document may provide an opportunity to discuss data gaps and encourage reporting to global monitoring mechanisms (i.e. UNESCO and JMP), as well as to schools and local government.

3. Include ECD centers in national monitoring of WASH in schools, where possible.

Based on the potential of WASH improvements in ECD centers to influence progress towards multiple SDG targets,

namely 3.2, 4.2, 4.a, 6.1 and 6.2, national monitoring of WASH in ECD centers can provide information to inform impactful decisions. Colombia's recent survey serves as an example. This may include additional ministries beyond the Ministry of Education, such as the Ministry of Social Affairs, the Ministry of Health, or other, depending on responsibilities for ECD centers in the particular country.

4. Update national targets and standards, where appropriate, to reflect the new SDG criteria.

Aligning monitoring systems with the SDGs may have little consequence without associated changes to national targets and standards. Ensuring service attributes beyond the presence of infrastructure, as captured by the SDG indicators, provides greater likelihood that facilities will be used by students, and therefore greater likelihood that anticipated educational and health impacts will follow.

WASH in health care facilities

1. Include WASH in existing national monitoring of health care facilities (e.g. Health Management Information Systems (HMIS) and annual facility inventory surveys) based on the global guidance9 and national priorities.

Reporting on the new SDG indicators is a commitment made by all the United Nations Member States that approved the 2030 Agenda in September 2015. Improvements in WASH coverage in HCFs has the potential to accelerate progress towards multiple SDG targets, including 3.8, 3.9, 6.1 and 6.2. Monitoring WASH in this setting via existing national monitoring systems can therefore provide a cost-effective approach to inform decisions and support progress toward multiple targets.

Consider implementation of a facility survey, such as SPA, to conduct a baseline assessment where national monitoring systems do not yet exist.

Experiences from Guyana and Haiti serve as examples to utilize SPA data to create baseline estimates for WASH in HCFs.

3. Analyze and disseminate results from national monitoring to inform national and local decision-making and for inclusion in global reporting of WASH in HCFs.

Conducting a more thorough review of national datasets may reveal additional data on WASH in the health care setting. Analysis of existing data can enable global reporting, as well as feedback to health care centers and local government.

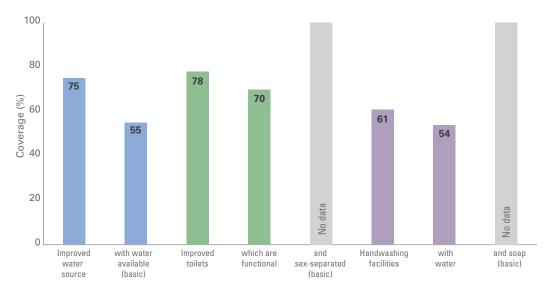
Notes and Citations

- 1 See the following studies for more details:
 - Freeman M. et al. (2013) The Impact of a School-Based Hygiene, Water Quality and Sanitation Intervention on Soil-Transmitted Helminth Reinfection. Am J Trop Med Hyg. 89(5):875-83.
 - Patel M.K. et al. (2012) Impact of a Hygiene Curriculum and the Installation of Simple Handwashing and Drinking Water Stations in Rural Kenyan Primary Schools on Student Health and Hygiene Practices. Am J Trop Med Hyg. 87(4):594-601.
 - Lopez-Quintero, C. et al. (2009) Hand Washing Among School Children in Bogotá, Colombia. Am J Public Health, 99(1):94-101.
 - Blanton E. et al. (2010) Evaluation of the role of school children in the promotion of point-of-use water treatment and handwashing in schools and households-Nyanza province, Western Kenya. Am. J. Trop. Med. Hyg. 82:664-671.
 - Njuguna V. et al. (2008) The Sustainability and Impact of School Sanitation, Water and Hygiene Education in Kenya. UNICEF and IRC International Water and Sanitation Centre.
 - O'Reilly C.E. et al. (2008) The impact of a school-based safe water and hygiene programme on knowledge and practices of students and their parents: Nyanza Province, western Kenya. Epidemiology and Infection. 136:80-91.
 - Freeman M. et al. (2012) Assessing the impact of a school-based water treatment, hygiene and sanitation programme on pupil absence in Nyanza Province, Kenya. Trop Med Int Health. 17(3):380-391.
- 2 C. Nauges and J. Strand (2011) Water Hauling and Girls' School Attendance: Some new evidence from Ghana. World Bank. p. 25; Pearson and K. McPhedran (2008) A Literature Review of the Non-Health Impacts of Sanitation, Waterlines. 27(1):48-61; UNICEF (2012) WASH in Schools Empowers Girls' Education: Proceedings of the Menstrual Hygiene Management in Schools Virtual Conference. New York: UNICEF.
- 3 WHO (2009) Water, sanitation and hygiene standards for schools in low-cost settings. Geneva: World Health Organization; WHO (2008) Essential Environmental Health Standards in Health Care. Geneva: World Health Organization.
- 4 WHO (2011) WASH in Schools Monitoring Package. New York: United Nations Children's Fund.
- 5 WASH in schools are included in UNESCO UIS (Africa), LLECE (Latin America), World Bank SDI (Africa), and WHO regional surveys (Europe); WASH in health care facilities are included in USAID SPA, WHO SARA, World Bank SDI, and Columbia EmONC surveys.
- 6 Resolution A/RES/70/169. The human rights to safe drinking water and sanitation. Geneva: United Nations General Assembly, 17 December 2015.
- 7 Based on JMP definition, "improved" water sources include piped water, closed wells, protected springs, and rainwater, while "unimproved" include open dug wells, unprotected springs, and surface water (lake, river); "Improved" sanitation facilities include flush or pour-flush toilets to sewer system or septic tank, pit latrines with slab or composting toilets, while "unimproved" include pit latrines without a slab, bucket toilets or hanging latrines (over river/lake).
- 8 The first priority for global monitoring will be to collect information on "basic" service. However, additional indicators for assessing higher service thresholds could be added for national monitoring where applicable
- 9 WHO/UNICEF (2016) Core questions and indicators for monitoring WASH in Schools in the SDGs. https://www.wssinfo.org/fileadmin/ user_upload/resources/Core_questions_and_indicators_for_monitoring_WinS.pdf; WHO/UNICEF (2016) Monitoring WASH in Health Care Facilities: Final core indicators and questions (revised November 25, 2016). https://www.wssinfo.org/fileadmin/user_upload/resources/160825-FINAL-WASH-in-HCF-Core-Questions.pdf
- 10 For more information on the expanded question set for schools see Annex A in WHO/UNICEF (2016); Expanded questions for WASH in health care facilities are forthcoming.
- 11 UNICEF (2015) Advancing WASH in Schools Monitoring (working paper). New York, NY: United Nations Children's Fund.
- 12 Based on UNICEF regional classification
- 13 UNESCO/LLECE (2008) Los aprendizajes de los estudiantes de América Latina y el Caribe: Segundo estudio regional comparativo y explicativo (SERCE).
- 14 http://www.unesco.org/new/en/santiago/education/education-assessment-llece/
- 15 The multi-country rural water and sanitation information system (SIASAR) may also be a data source for WASH in schools and health care facilities in the future. For more information, see: http://www.siasar.org/
- 16 WHO/UNICEF (2015) Water, sanitation and hygiene in health care facilities: status in low- and middle-income countries and way forward. Geneva and New York: World Health Organization and United Nations Children's Fund.
- 17 http://dhsprogram.com/What-We-Do/Survey-Types/SPA.cfm
- 18 http://www.cpc.unc.edu/measure/publications
- 19 https://www.mailman.columbia.edu/research/averting-maternal-death-and-disability-amdd/emergency-obstetric-and-newborn-care

Annex A. Snapshot of WASH in schools in Colombia

The following presents a review of water, sanitation and hygiene (WASH) coverage in Colombian schools based on the Sustainable Development Goal (SDG) definitions of "basic" service¹ (Target 4.a) and 2012 data from the national monitoring system (EMIS).

Over three-quarters of Colombian schools have water and sanitation and 40% have handwashing facilities, but coverage decreases when service level is considered.

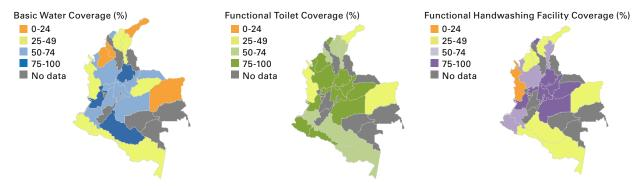


Attributes of "basic" WASH in schools

Regional disparities

National estimates mask regional disparities where coverage varies dramatically between regions (departments). Of the regions with data available, coverage is less than 50% in 11 out of 24 for basic water service, three out of 21 for functional toilets, and nine out of 21 for functional handwashing facilities. On the other end of the spectrum, there are a few regions with over 90% coverage of WASH in schools.

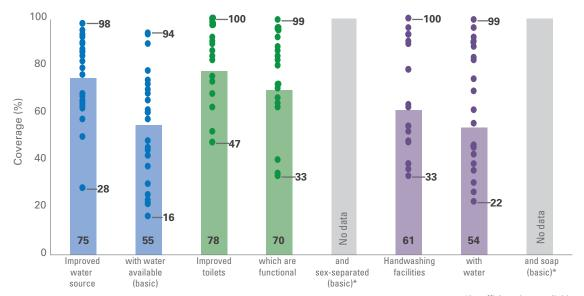
WASH in schools coverage varies greatly by region in Colombia



Regional coverage of WASH in Colombian pre-, primary and secondary schools

1 Colombia is able to report of the majority of the attributes of the SDG definitions for "basic" WASH services in schools; information is missing only on sex-separated toilets and soap at handwashing stations.

National averages mask regional disparities, which increase as service level is considered



*Insufficient data available

In the chart above, the bars represent national coverage and each dot represents coverage in a region (department) within the country. There are dramatic differences in coverage between the regions with the highest coverage and the lowest coverage, and the gap increases as service attributes (e.g. availability, functionality) are considered. Data on sex-separated toilets and soap, needed to calculate "basic" service coverage, were not available.

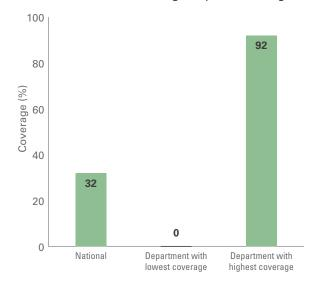
The chart highlights three main findings:

- 1. Coverage decreases as service attributes (e.g. availability, functionality) are considered
- 2. National coverages mask dramatic regional disparities
- 3. Regional disparities increase when service attributes are considered (i.e. the gap in coverage increases as service aspects such as availability or functionality are taken into account).

Accessibility

Although accessibility of school toilets to those with limited mobility is not included in the definition of basic service in the SDGs, it is an important aspect of advanced service for countries where the basic service level is not aspirational. In Colombia, 32 per cent of pre-primary, primary and secondary schools have at least one functional toilet which is accessible to those with limited mobility. Subnational coverage varies greatly: 92 per cent of schools have toilets accessible to those with limited mobility in the department with the highest coverage (Santander), while none of the schools have accessible toilets" to "toilets accessible to those with limited mobility in the department with the lowest coverage (Arauca)."

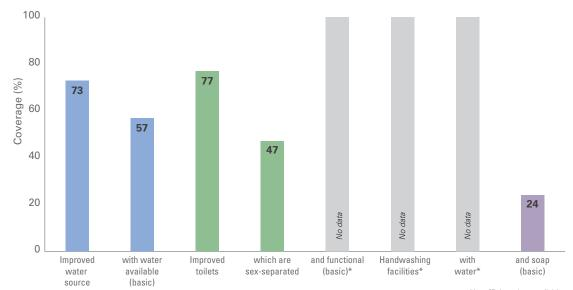
Less than one-third of schools have disability accessible toilets; a service that varies greatly between regions



WASH in Early Childhood Development Centers

A review of national data on WASH in early childhood development (ECD) centers ("primera infancia"), which cater to children through age 5, finds that coverage is similar to that in higher schooling levels in Colombia. Data are from a 2012 national study which reported coverage estimates for a number of the SDG criteria for "basic" services.

WASH coverage in early learning centers (≤ age 5) is similar to that in other schooling levels



Attributes of "basic" WASH in schools

*Insufficient data available

WASH coverage in ECD centers ("primera infancia", through age 5)

Summary table of WASH in Colombian schools

| | Pre-p | rimary, Primary | Early Childhood Development Centers | | |
|-----------------------------------------------|----------|----------------------|-------------------------------------------|----------------------------|-----------|
| Coverage of WASH service (%) | National | Lowest Department | Highest Department | Gap between Departments | National |
| Improved water source | 75 | 28 | 98 | 70 | 73 |
| which is available (basic) | 55 | 16 | 94 | 78 | 57 |
| Improved toilets/latrines | 78 | 47 | 100 | 53 | 77 |
| which are functional | 70 | 33 | 99 | 66 | ND |
| which are sex-separated | ND | ND | ND | ND | 47 |
| which are functional & sex-separated (basic) | ND | ND | ND | ND | ND |
| which are functional & disability accessible* | 32 | 0 | 92 | 92 | ND |
| Handwashing facilities | 61 | 33 | 100 | 67 | ND |
| which are functional | 54 | 22 | 99 | 77 | ND |
| with water & soap (basic) | ND | ND | ND | ND | 24 (soap) |

^{*}Not part of the definition of basic service in the SDGs, but an important aspect of advanced service



